

RS-485 Star Wiring Hub





■ Introduction -

RS-485 Active Hub

The I-7514U is a 4-ch RS-485 active star wiring hub, it has 4 independent RS-485 output channels and one RS-485 input channel. Each output channel is equipped with an individual driver. The data from a master to the input channel will simultaneously be forwarded to all the four output channels. Baud Rate Setting

The I-7514U provides 2 modes of baud rate setting, one is Self-Tuner mode and the other is fixed baud rate mode. The Self-Tuner mode can support Multiple Baud Rate and Multiple Data Format. The Self-Tuner design is exactly the same as I-7513 and I-7510 series.

The Fixed baud rate mode offers a better quality for data transmission over long or lossy lines or electrically noisy environments.

RS-485 Short-Circuit

The Short-circuit protection can automatically shut off the breakdown channel, this kind of design can suffice to protect the communication system. When a connected RS-485 equipment breaks down, the breakdown channel will be isolated to ensure that other equipments work normally. Termination resistors

In some critical environments, you may need to add termination resistors to prevent the reflection of serial signals.

The I-7514U includes a 120Ω termination resistor for each channel by jumper selectable (Default disable).

LED Indicators

The I-7514U has 6 LED to indicate the power status and network traffic.

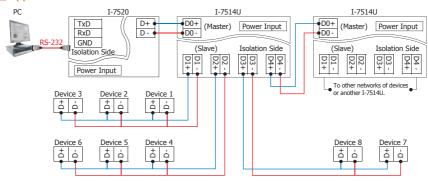
The TxD/RxD LED will flash when the unit is being sent out or received data.

■ Specifications _

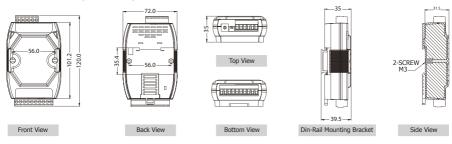
Interface		
Input (Master)	1 RS-485 Channel: Data+, Data-	
Output (Slave)	4 RS-485 Channels: Data+, Data-	
2-wire Cabling	Belden 8941 (2P twisted-pair cable), if different cables are used, the transmission distance may change	
Transfer Distance	Max. 1,200 m at 9.6 kbps; Max. 400 m at 115.2 kbps	
Max. Devices Supported	256 (Each channel)	
Self-Tuner Asic Inside	Yes	
Speed	300 ~ 115200 bps via Auto Switching mode; 1200 ~ 115200 bps via Fixed Baud Rate mode	
ESD Protection	Yes	
2500 V _{DC} isolation on CH1~CH4	Yes	
Connection	Removable 10-Pin Terminal Block x 1; Removable 6-Pin Terminal Block x 1	
LED Indicators		
Power/Communication	Yes	
Power		
Input Voltage Range	+10 V∞ ~ +30 V∞ (Non-isolated)	
Power Consumption	1.2 W	
Mechanical		
Casing	Plastic	
Flammability	Fire Retardant Materials (UL94-V0 Level)	
Dimensions (W x H x D)	72 mm x 122 mm x 35 mm	
Installation	DIN-Rail DIN-Rail	
Environment		
Operating Temperature	-25 °C ~ +75 °C	
Storage Temperature	-30 °C ~ +80 °C	
Humidity	10 ~ 90% RH, non-condensing	





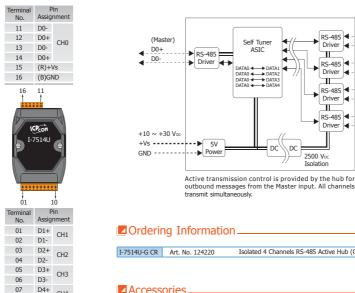


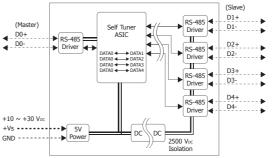
■ Dimensions (Unit: mm)



Pin Assignments __

Internal I/O Structure





outbound messages from the Master input. All channels

I-7514U-G CR	Art. No. 124220	Isolated 4 Channels RS-485 Active Hub (Gray Cover) (RoHS)

Accessories _

GPSU06U-6	24 Voc/0.25 A, 6 W Power Supply
DIN-KA52F	24 Voc/1.04 A, 25 W Power Supply with Din-Rail Mounting

08 D4-09 N.C. 10

CH4

ISO.GND