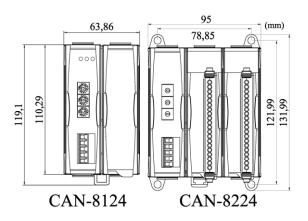


DeviceNet Remote I/O Unit with 1/2 I/O Expansions

CE FC





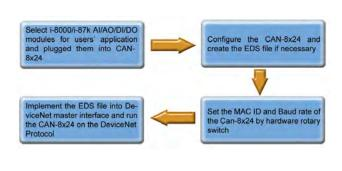
CAN-8124 / CAN-8224

The CAN-8124/CAN-8224 main unit based on the modular design offers many good features to the users and provides more flexibility in data acquisition and control system. CAN-8124 and CAN-8224 are the DeviceNet Group 2 only Server devices. They are applied as the slaves in DeviceNet network. In addition, ICP DAS also presents a Utility tool to allow users to configure and create the EDS file for the specific IO modules plugged in. CAN-8124/CAN-8224 are specifically fit for the distribution system. With the hot-swap function, it is convenient for maintaining system.

Features

- Number of Nodes: 64 max.
- Baud Rate: 125K, 250K, 500K
- Support Message Groups: Group 2 only Server
- I/O Operating Modes: Poll, Bit-Strobe, Change of State / Cyclic
- Device Heartbeat & Shutdown Message
- Produce EDS file Dynamically
- No. of Fragment I/O: 128 Bytes max. (Input / Output)
- MAC ID Setting by Rotary Switch
- Baud Rate Setting by Rotary Switch
- Status LED: NET, MOD, PWR
- Support Hot Swap and Auto-Configuration for high profile I-87K I/O Modules

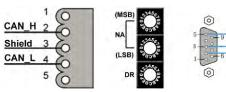
Design Flowchart





CAN-8424 main unit can be plugged in the DCON (I-8K/I-87K) IO modules to create a customized DeviceNet slave device and application. In order to allow user to easy apply the device on the network, ICP DAS also provides the Utility tool to configure the IO connection path, assembly and application objects information and create the EDS file of the device.

Pin Assignments



NA: Node Address DR: Device Rate

Rotary Switch Value(DR)	Baud rate (K BPS)
0	125
1	250
2	500

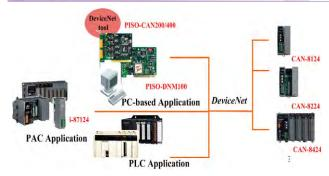


	Art. No. 112967	Art. No. 112968	
Item	CAN-8124	CAN-8224	
CPU	80186, 80MHz		
SRAM	512K bytes		
Flash Memory	512K bytes		
EEPROM	2048 bytes (can be up to 128K bytes or change to 2K/8K FRAM)		
NVRAM	32 bytes		
Real Time Clock	16 bit; Year-2000 compliance; seconds, minutes, hours, date of the month; month, year, valid up from 1980 to 2079		
Watch Dog Timer	CPU Built-in		
COM 1	RS232 (Configuration port)		
CAN Port	5-pin screw terminal connector		
CAN Controller	Phillips SJA1000T CAN Controller		
CAN Transceiver	Phillips 82C250 CAN Transceiver		
CAN Protocol	CAN 2.0A/2.0B		
Isolated	2500Vrms on CAN side		
Terminal Resister	120Ω terminal resister selected by jumper		
Transfer Rate	up to 1Mbps		
I/O Expansion Slot	1 slot	2slots	
Power Supply	20W unregulated +10Vdc to +30Vdc		
Power Consumption	1.7 W	2W	
Operating Temp.	-25°C ~75°C		
Storage Temp.	-35°C ~85°C		
Humidity	5~95%		
Dimensions	64mm x 91mm x 119mm (W x D x H)	95mm x 91mm x 132mm (W x D x H)	

LED Indicators

LED	Description
PWR	Indicate the status of power supply
MOD	Indicate the main or modules status
NET	This LED indicates the DeviceNet network status

Application



Hot Swap & Auto-configuration



Ordering Information

CAN-8124	DeviceNet remote I/O unit with 1 empty slot	Art. No. 112967
CAN-8224	DeviceNet remote I/O unit with 2 empty slot	Art. No. 112968